# **Davidson County**

### Highlights from the 2023 NCACC Map Book



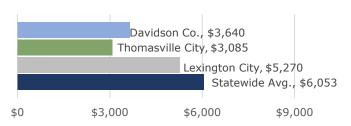


2023 population	173,876
New residents since 2013	10,810
Percentage increase since 2013	7%

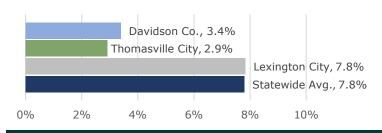
2023 Population Facts	County	NC	Rank <sup>1</sup>
Median Age	42.2	39.8	56
Population Under 18	20%	21%	47
Population Age 65+	19%	18%	68
Veterans	5%	6%	88

# **Education**

#### Average Teacher Salary Supplement, 2022-23



#### **Share of Students in Charter Schools, 2021-22**



## W Health & Wellbeing

28%	<b>15%</b>	<b>13%</b>
of residents are covered	of residents under 65 are uninsured.	of households are food
by Medicaid.		insecure.

119	1,030
residents died	residents served in 2021
from reported	via LME/MCO Opioid Use
overdose	treatment programs
in 2021.	(uninsured & Medicaid only).

## **§** Economy & Taxes

Income & Jobs	County	NC	Rank <sup>1</sup>
Average Weekly Wage	\$964	\$1,215	25
Per Capita Income	\$48,086	\$56,173	49
Children in Poverty	20%	18%	36
May 2023 Unemployment	3.2%	3.4%	32
Employed residents whose job is within the county	49%	72%	77

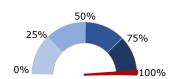
Local Taxes	County	NC	Rank <sup>1</sup>
Property Tax Rate, FY23-24	0.5400	0.6257	25
Taxable property per capita in \$1,000s, FY 22-23	\$104.9	\$136.3	60
Property tax levy per capita	\$566	\$854	94
Sales tax rate (state + local)	7.00%		



## **Broadband Access**



Households with a desktop, laptop, or tablet computer.



Broadband Serviceable Locations fully served by broadband internet.



To support counties in addressing North
Carolinians' broadband needs, the NCACC
released the Connecting Counties playbook,

an online resource developed by the Connecting
Counties Task Force under the leadership of NCACC
President Tracey Johnson.

To access the playbook, use this QR code or visit https://www.ncacc.org/connecting-counties.