Caldwell County

Highlights from the 2023 NCACC Map Book



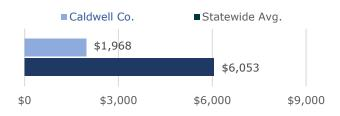


2023 population	81,075
Population loss since 2013	(540)
Percentage decrease since 2013	-1%

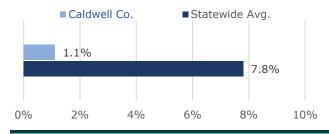
2023 Population Facts	County	NC	Rank ¹
Median Age	43.9	39.8	36
Population Under 18	19%	21%	67
Population Age 65+	21%	18%	49
Veterans	6%	6%	64

Education

Average Teacher Salary Supplement, 2022-23



Share of Students in Charter Schools, 2021-22



Health & Wellbeing

34%	14%	14%
of residents are covered	of residents under 65 are uninsured.	of households are food
by Medicaid.		insecure.

47	606
residents died from reported	residents served in 2021 via LME/MCO Opioid Use
overdose in 2021.	treatment programs (uninsured & Medicaid only).

Economy & Taxes

Income & Jobs	County	NC	Rank ¹
Average Weekly Wage	\$943	\$1,215	29
Per Capita Income	\$43,856	\$56,173	82
Children in Poverty	21%	18%	45
May 2023 Unemployment	3.4%	3.4%	45
Employed residents whose job is within the county	60%	72%	61

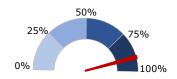
Local Taxes	County	NC	Rank ¹
Property Tax Rate, FY23-24	0.6300	0.6257	46
Taxable property per capita	\$105.2	\$136.3	59
in \$1,000s, FY 22-23			
Property tax levy per capita	\$663	\$854	73
Sales tax rate (state + local)	6.75%		



Broadband Access



Households with a desktop, laptop, or tablet computer.



Broadband Serviceable Locations fully served by broadband internet.



To support counties in addressing North Carolinians' broadband needs, the NCACC released the Connecting Counties playbook,

an online resource developed by the Connecting Counties Task Force under the leadership of NCACC President Tracey Johnson.

To access the playbook, use this QR code or visit https://www.ncacc.org/connecting-counties.